

## TWO-FACTOR AUTHENTICATION FOR CPD

## **OPTION THREE: BUILT-IN AUTHENTICATORS**

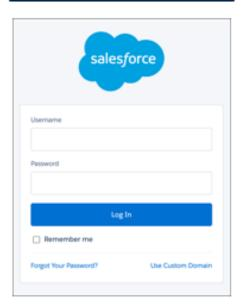
Should you require assistance, please contact AOA IT support at <a href="mailto:ithelp@aoa.org.au">ithelp@aoa.org.au</a>

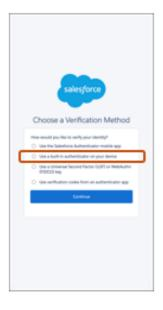
## **Built-In Authenticators: Register an Authenticator**

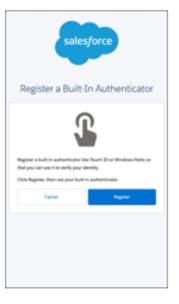
1. In a supported browser, log in to your account. You may be prompted to verify your identity with a one-time passcode via email or text message.

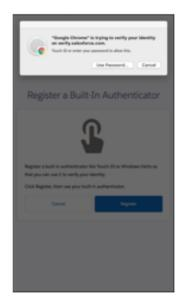
 Select Use a built-in authenticator on your device from the list of verification methods. 3. Click Register.

 When prompted, enter the identifier that you set up for your built-in authenticator, such as a fingerprint, facial scan, or PIN.









## **Built-In Authenticators: Logging In**

- In a supported browser, go to the login screen and enter your username and password, as usual.
- 2. When you see the Verify Your Identity screen, click Verify.
- 3. When prompted, enter the identifier that you set up for your built-in authenticator, such as a fingerprint, facial scan, or PIN.
- 4. You're successfully logged in.

